

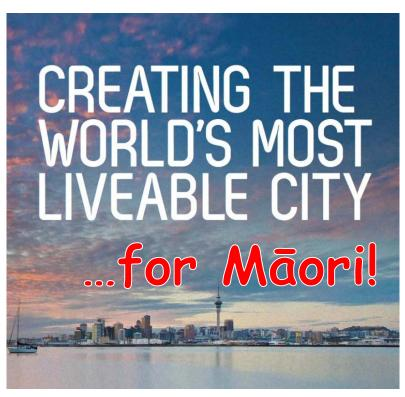
Independent Māori Statutory Board

Measuring Māori Wellbeing for Tāmaki Makaurau

Dr James Hudson

Presentation to Te Ritorito 2017
Pipitea Marae
3-4 April 2017

The Independent Māori Statutory Board is...





Data can tell the

untold story of

Tāmaki Makaurau

We needed a Māori Vision for Tāmaki Makaurau



We worked with Māori to develop our approach.



The Māori Plan 2012





The Data Strategy 2015



The Reporting **Framework** 2016



The Māori Report 2016

The Māori Plan is a Māori Vision.

	KEY DIRECTIONS				
	WHANAUNGATANGA	RANGATIRATANGA	MANAAKITANGA	WAIRUATANGA	KAITIAKITANGA
	DEVELOP VIBRANT COMMUNITIES "A city/region that caters for diverse Māori lifestyles and experiences."	ENHANCE LEADERSHIP & PARTICIPATION "People engaged in their communities."	IMPROVE QUALITY OF LIFE "Satisfaction with our environments and standard of living."	PROMOTE DISTINCTIVE IDENTITY "Recognised sense of identity, uniqueness and belonging."	ENSURE SUSTAINABLE FUTURES "Intergenerational reciprocity"
CULTURAL	Māori communities are culturally vibrant across Tāmaki Makaurau The use and significance of marae Accessibility to Māori culture	Māori are actively participating and demonstrating leadership in the community Mana Whenua as treaty partners Mataawaka as treaty partners Youth participation and leadership	Māori communities are culturally strong and healthy The use of te reo Māori Participation in wānanga, kura and kōhanga reo Connection to iwi	Mäori heritage of Tämaki Makaurau is valued and protected Mäori cultural values and heritage Sense of pride and belonging	Mäori cultural wellbeing is future-proofed Investment in Mäori arts and culture Mätauranga Mäori and Mätauranga-ä-iwi
SOCIAL	Māori communities are connected and safe Access to transport and public facilities Safe and connected whānau and communities Participation in communities	Måori are decision-makers in public institutions Måori representation in public institutions Trust in public institutions Participation in elections	Māori enjoy a high quality of life Health and wellness Access to health services Participation in mainstream education	Māori social institutions and networks thrive Urban Māori authorities and Māori NGOs Sport and leisure	Whánau wellbeing and resilience is strengthened Social equity Whánau wellbeing Papakáinga
ECONOMIC	Māori have the skills to realise economic opportunities Māori in tertiary study Māori workforce capability	Māori are active across all sectors of the economic community Employment across businesses and sectors Māori in management and leadership positions	Māori are earning income and returns that fulfill their lifestyle expectations Income – individuals and whānau High quality and affordable housing Māori land and assets	Måori businesses are uniquely identifiable, visible and prosperous Måori businesses Måori involvement in networks	Måori businesses are improving and enhancing the quality of their people, asset and resource base Investment in Måori economic development New opportunities and markets
ENVIRONMENT	Te Taiao is able to support ngà uri whakatipu Mahinga kai and wàhi rongoä Wàhi tapu and wàhi taonga	Mäori are actively involved in decision-making and management of natural resources Co-governance of natural resources Resource management planning processes and activities Mätauranga Mäori and natural resources	The mauri of te taiao in Tāmaki Makaurau is enhanced or restored for all people Access to clean parks and reserves Sustainable energy use Water quality	Taonga Māori are enhanced or restored in urban areas Māori urban design principles Indigenous flora and fauna	Māori are kaitiaki of the environment Investment in Māori environmental projects Capacity of tangata whenua to support the environment

Our Data Strategy integrates the Plan, people & places.

Collaborate		\longrightarrow	Analyse ——	Share					
CORE VALUES									
Wairuatanga	Whanaungatanga	Kaitiakitanga	Manaakitanga	Rangatiratanga					
RESEARCH DOMAINS									
Cultural	Social	Environmental	Economic	Governance					
STRATEGIC PRIORITIES									
Māori Representation Marae Development Treaty Settlements Mataawaka Organisations	Papakāinga Housing Affordable Housing Community Development Rates Education Tamariki & Rangatahi Development Health	Environmental Protection & Management Resource Consents Customary Rights	CCOs Economic Development Tourism	Engagement/ Consultation in Decision-Making Regional Planning & Development Access to Infrastructure Services/Development Access to Justice					
	KEY PARTNERS								
Ngā Pae o Te Māramatanga	Statistics New Zealand	RIMU	MBIE	TPK					
PRIORITISED DATA									
Growing Up In New Zealand Te K		ga Te Hoe Nukuroa		NZ.Stat					
DATA STRATEGY EXPERT PANEL									

TOPICS (in blue) currently in-scope for the board

Our Reporting Framework reflects Māori priorities







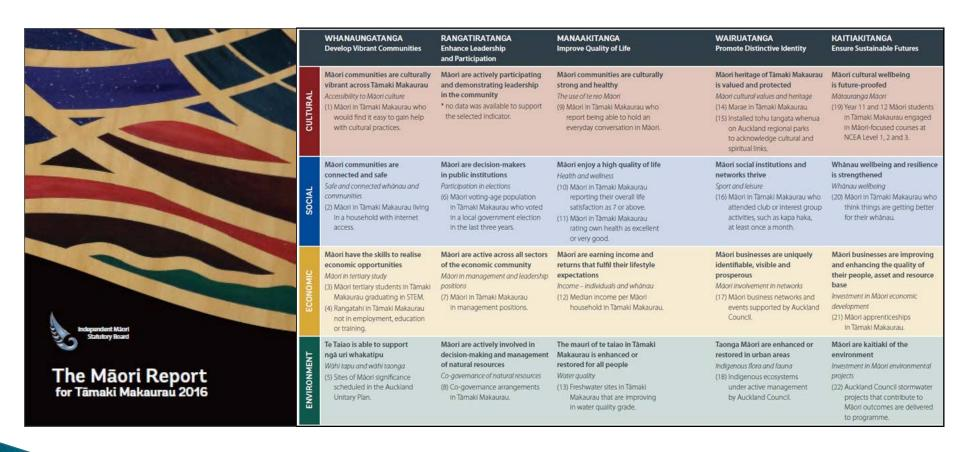




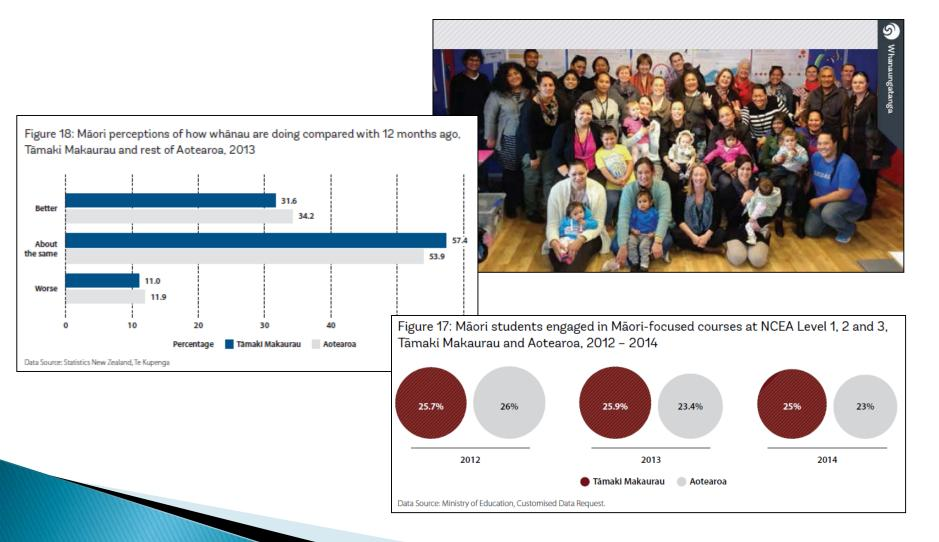


- Data availability
- Design
- Communications

The Māori Report is a baseline to track progress.



We have useful data to inform policy & planning.



The Report presents data through a Māori lens



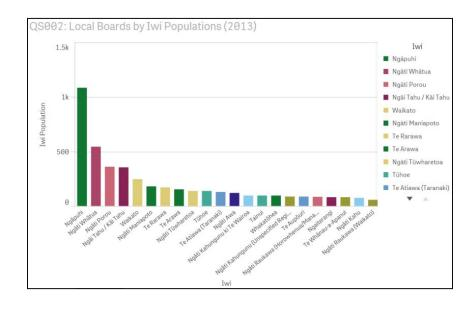


Table 1: Māori descent population estimates at 30 June 2001, 2006, 2013

	2001	2006	2013
Tāmaki Makaurau	180,700	194,500	205,000
Aotearoa	709,000	757,000	812,000

Population estimates of the resident population are based on the latest available census data and on births, deaths, and migration since the census.

Our process identified gaps & opportunities.



Te Mana Raraunga





ADVANCING THE INTERESTS OF MĀORI IN TĀMAKI MAKAURAU











Data can tell the

untold story of

Tāmaki Makaurau



Dr James Hudson

Principal Adviser (Evaluation)

james.hudson@imsb.maori.nz

http://imsb.maori.nz